
Person in the Pew: Mental Health





The report has been prepared for:

Donna Miller, PsychD Associate for Mental Health Ministries Compassion, Peace and Justice Susan Barnett, PhD Jashalund Royston, MA Research Services



Process

Research Services works with clients to determine the purpose of the work, who should be surveyed, and timeline.

- Preliminary meetings were held with Mental Health Initiative (MHI) staff leadership to discuss the work
- Five surveys were designed
- Research Services supplied mid council, church leaders, and members contacts
- MHI provided the seminary contacts
- Surveys were approved by MHI leadership
- Surveys were sent to ministers in September
- Surveys were sent to mid council leaders, church leaders, seminaries, and church members in October
- Links to all surveys were on the MHI website
- The survey process included an invitation to participate, two reminders, and an immediate thank you upon completion of the survey
- Surveys closed on November 1 for mid council leaders, church leaders, church members, and seminaries
- The ministers survey closed on November 15



Key Findings

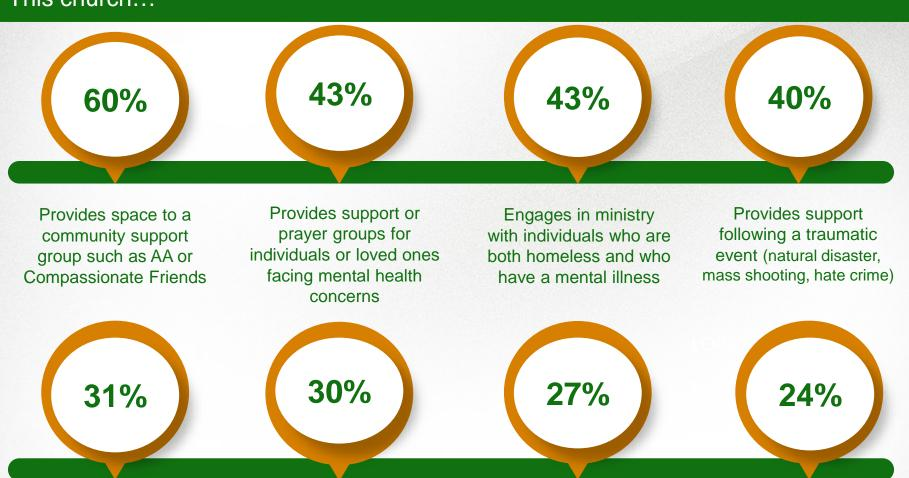


Half of members (54%) do not identify any listed mental health information, services, or resources as being available at their church. **Almost all** members identify services available in the town or community in which their church is located.

• Nearly half (49%) of members would say that their church is "not" or "probably not" equipped to welcome individuals with significant mental health issues into the daily life of the church and only 4% say that their church is "very well equipped" to respond to its ministers who are facing mental health challenges.

 Almost all members (97%) know or have known someone with mental illness or mental health concerns. Members also have an abundant understanding of the warning signs of mental illness, and can identify myths about mental illness as false.

• Most members (90%) are not aware of funds, information or resources available to churches for mental health ministries. Half of members (43%) are not aware of any information or directories maintained by their church. Almost half of members are not aware of their church's minister(s) or staff expressing the need for additional mental health training to aid the church or community.



Advocates for and with people with mental illness and their families

Had a sermon or worship service that either focused on or included issues of mental health/mental illness Provides opportunities to learn about mental health/mental illness

Advocates on issues related to mental health in the community



The following statements focus on the interest, ability, and engagement in current mental health ministries of congregations in this church. N=895

My church is:

	Strongly Disagree	Moderately Disagree	Neither Disagree nor Agree	Moderately Agree	Strongly Agree
Interested in learning more about mental health	5%	7%	38%	38%	12%
Equipped to engage in a mental health ministry	15%	28%	28%	24%	5%
Engaged in some form of a mental health ministry	17%	21%	25%	29%	8%

54%

of members report
"None of these"
services being
available at their
church

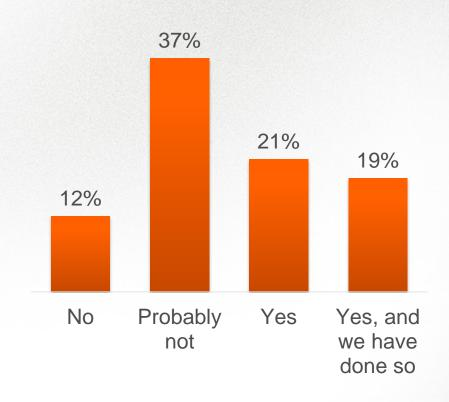
18%	Members trained in Mental Health First Aid
16%	A counseling ministry
15%	Members who are trained to offer companionship to people with serious mental illness Information about mental health and mental illness displayed in prominent locations around their church
10%	Includes those who are impacted by mental health conditions in the planning of mental health activities
5%	An observance for Mental Health Month in May An independent counseling service located on our campus
2%	An observance for Serious Mental Health Week in October

H 1 Not knowing how to respond to an individual who is showing signs of a mental health condition

followed by ...

- # 2 Lack of knowledge about mental health issues
- #3 Lack of time
- # 4 Myths, misunderstandings, or stereotypes about mental illness
- **# 5** Fear of mental illness
- #6 Lack of interest

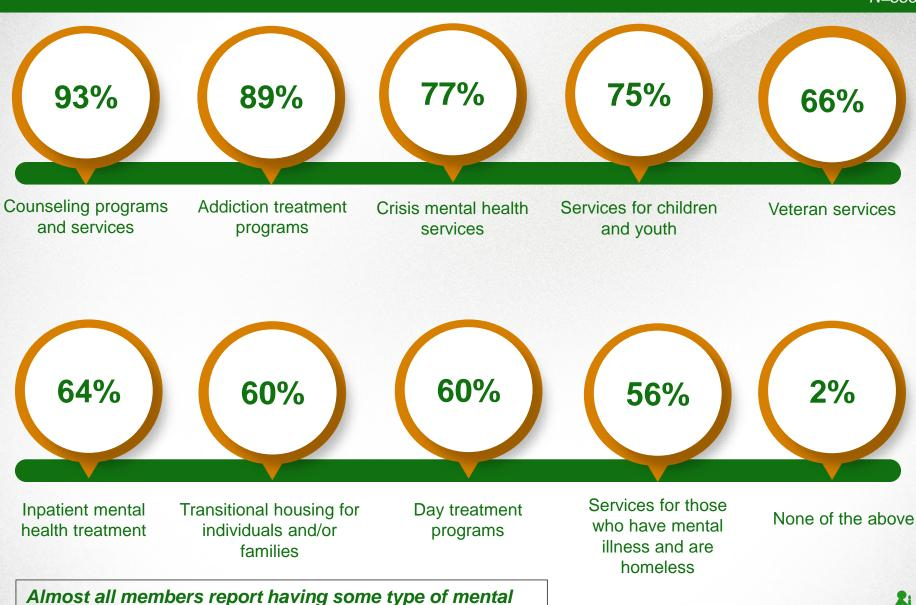
442 (49%) of members would say "no" or "probably not"



^{*}Only two church leaders responded to this question on Church on the Corner survey, not giving enough information for comparison or reporting.



health services in the town or county in which they live.



1 Information about services is not widely shared

followed by ...

- # 2 Individuals may not know that they are eligible for services
- #3 Limited access to resources
- # 4 Inadequate transportation systems to get to a from services
- # 5 Lack of mental health professionals
- # 6 No free or low-cost treatment
- **#7** Limited treatment options

89%

correctly
identified all the
listed indicators
as forms of
mental illness

Delusions, paranoia, hallucinations

Excessive anger, hostility, violence
Unrelenting sadness or low mood
Inability to cope with daily problems

Confused thinking

Excessive fears or worries, extreme feelings of guilt

98% Alcohol or drug abuse

Suicidal thinking

Feeling insignificant or worthless

Trouble understanding and relating to situations or people

96% Major changes in eating habits

95% Withdrawal from friends and family

Significant tiredness, low energy, problems sleeping

93% Sex drive change

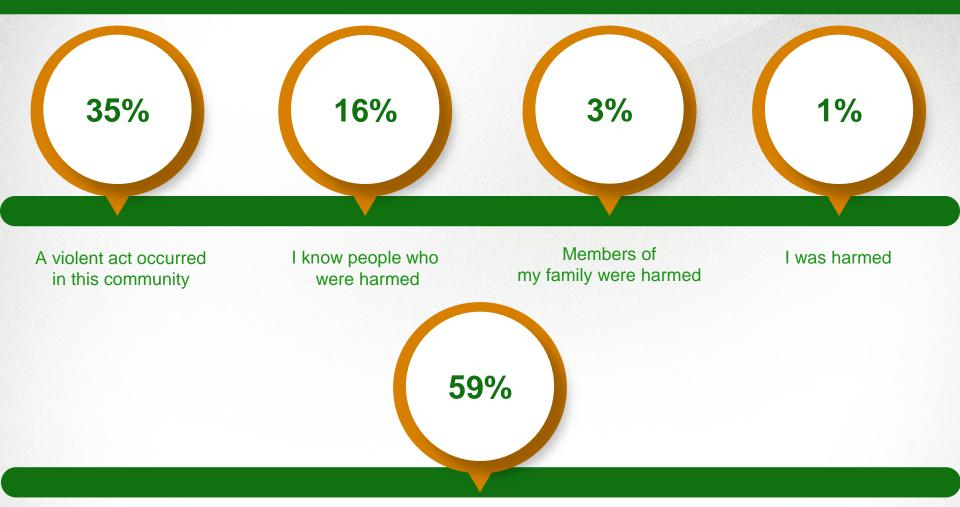
Almost everyone knows someone with mental illness or mental health concerns.

N=882

82%	Been depressed for an extended period of time
81%	Been addicted to drugs or alcohol
75%	Lived with chronic or ongoing mental health conditions that affects their daily life
68%	Had a difficult time recovering from a loss
64%	Contemplated suicide
52%	Been diagnosed with PTSD
48%	Died by suicide
41%	Had a psychotic break



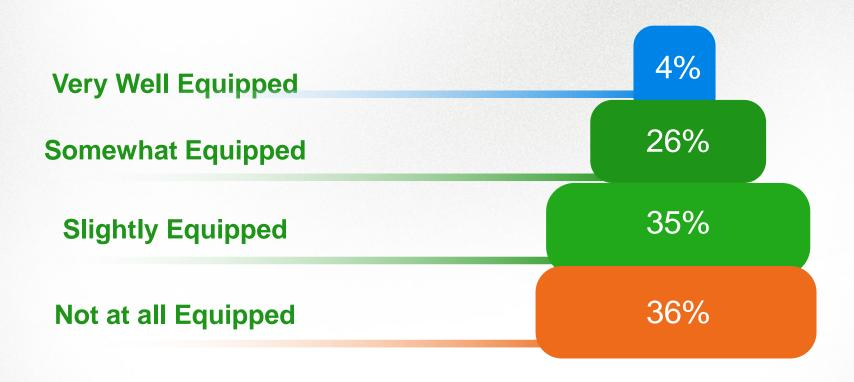




None of the above

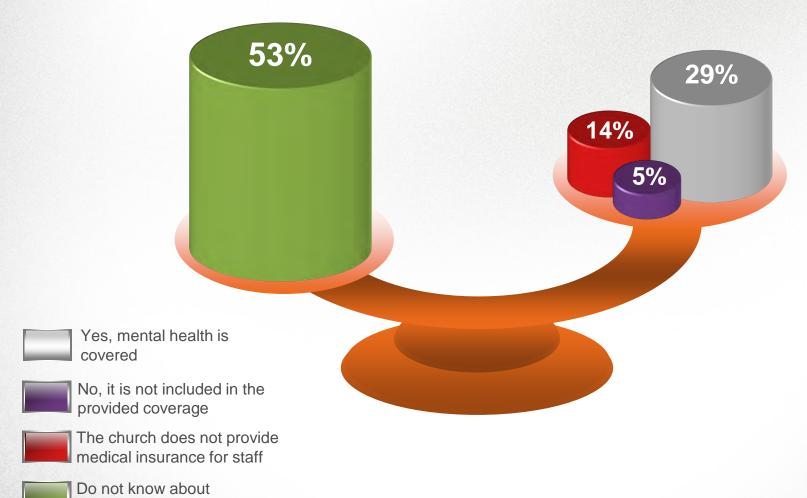


Disagree that mental illness can be cured through prayer.



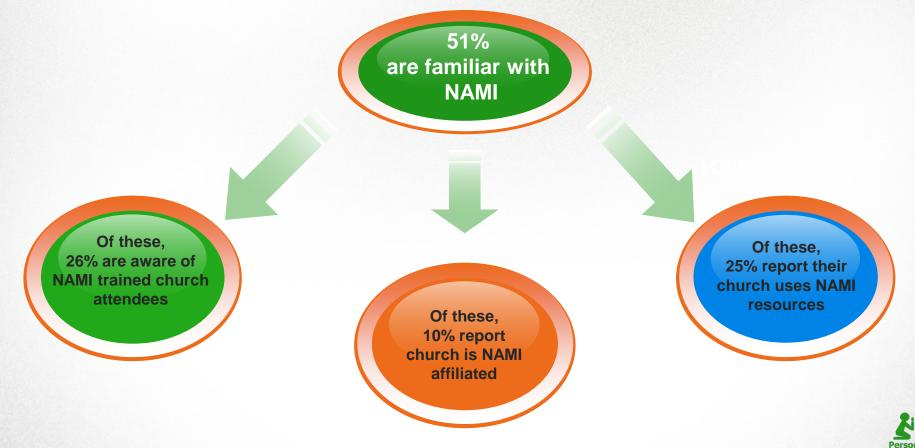
My church	Not at all True	Slightly True	Somewhat True	Very True
Is open to calling ministers who have a history of mental illness	36%	39%	19%	6%
Has a process in place to assist ministers who are facing mental health challenges	60%	25%	11%	4%
Provides access to confidential counseling for its ministers	40%	22%	20%	18%
Provides access to confidential counseling for its ministers' families	45%	22%	19%	14%
Takes preventive measures to help maintain the mental health of its ministers	31%	35%	24%	10%

A majority of members do not know if their church's medical insurance provides mental health and mental illness coverage for its staff. 19% of members say their church either does not provide medical insurance for staff or that mental health coverage is not included.



insurance coverage

51% (436) of members report being familiar with NAMI. Of those, 26% (113) are aware of individuals within their church who have been trained by NAMI. 10% (44) report that their church is affiliated with NAMI and 25% (109) report their church uses NAMI resources.

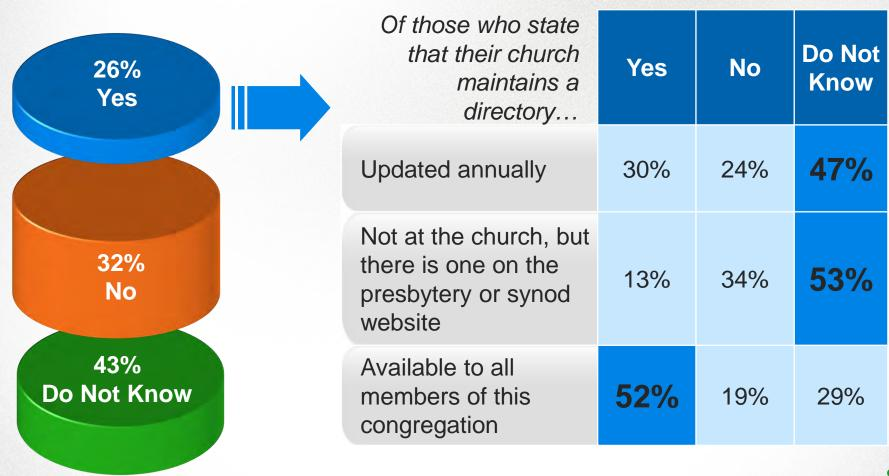


	No	Yes	Do Not Know
Better recognize signs and symptoms of mental illness	39%	15%	46%
Make better referrals to mental health professionals	37%	19%	44%
Know how to use mental health first aid when someone is expressing suicide feelings, showing signs of serious mental illness, or misusing substances	35%	19%	46%
Are better equipped to respond pastorally to traumatic events in the church or community	33%	23%	44%

Does your church maintain a directory of mental health resources?

43% of members do not know if their church maintains a directory of local or regional mental health resources. Of the 26% that are aware of a directory, most do not know details about it.

N=857





The 223rd General Assembly has set aside \$250,000 for the purpose of funding grants that empower congregations, mid councils, and seminaries to expand or initiate mental health ministries

11%

PC(USA) resource, Comfort My People Policy Paper on Serious Mental Illness and Study Guide

10%

PC(USA) resource, Mental Health Ministry website: www.pcusa.org/mental health



The average respondent is white, 56 - 75 years old, and is politically, socially, and theologically moderate.

Race
93% White
2% Black
5% Other

Age
24% 18-55
30% 56-65
32% 66-75
14% Over 75

4% Very Conservative 22% Conservative **Political** 32% MODERATE Issues 29% Liberal 11% Very Liberal 2% Very Conservative Social 14% Conservative Issues 33% MODERATE 30% Liberal 20% Very Liberal 3% Very Conservative **Theological** 18% Conservative Issues 38% MODERATE 28% Liberal 11% Very Liberal